

### **FUND OVERVIEW**

Alkhabeer REIT is a closed-ended public Shari'a-compliant real estate investment traded fund established under the applicable laws and regulations of the Kingdom of Saudi Arabia and is subject to the Regulations and Instructions issued by the Capital Market Authority (CMA). The Fund's main investment objective is to generate sustainable rental income yield and periodic cash distributions of not less than 90% of the Fund's annual net profits, by investing not less than 75% of the Fund's total asset value, according to its latest audited financial statements, in incomegenerating real estate assets in the Kingdom of Saudi Arabia (excluding Makkah and Medina).

SECOND TRANCHE: 07 September 2025

### **KEY FUND FACTS**

TADAWUL SYMBOL	4348
BLOOMBERG SYMBOL	ALKHABEE:AB
LISTING DATE	20 March 2019
FUND TERM	99 years, starting as from the Listing Date, renewable
FUND ASSETS SIZE*	SAR 2,006,204,423
FUND'S TOTAL CAPITAL	SAR 1,410,088,480
FINANCING AMOUNT*	SAR 737,500,000
RATIO OF LOANS TO FUND'S TO	DTAL ASSET VALUE* 36.76%
FINANCING AMOUNT AND EXPOSURE PERIOD	FIRST TRANCHE: SAR 340 million (2.10 years) SECOND TRANCHE: SAR 397.5 million (3.69 years)
MATURITY DATE	FIRST TRANCHE: 06 February 2024

<sup>\*</sup> As at 31 December 2021 (Unaudited).

### FINANCIAL INDICATORS\*

VALUATION FREQUENCY	Semi-annually
FUND'S TOTAL ASSET VALUE**	SAR 2,006,204,423
FUND UNITS' NET ASSET VALUE**	SAR 1,195,754,817
RATIO OF TOTAL EXPENSES AND FEES TO FUND'S TOTAL ASSET VALUE**	1.78%
RATIO OF FUND'S COSTS TO FUND'S TOTAL ASSET VALUE**	1.78%
RATIO OF FUND'S COSTS TO FUND'S AVERAGE NET ASSET VALUE**	3.46%

<sup>\*</sup> As at 31 December 2021.

### **FUND ASSETS INFORMATION**

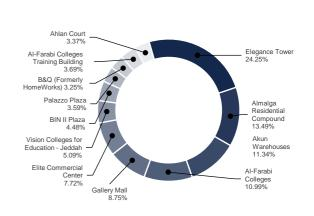
NUMBER OF PROPERTIES	12 Properties
LAND TOTAL AREA	158,129 m <sup>2</sup>
TOTAL BUILD-UP AREA*	177,837 m <sup>2</sup>

<sup>\*</sup> Build-up areas as per the building permit.

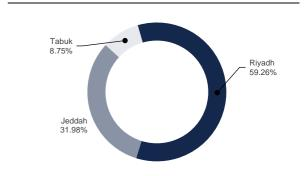
### FUND MARKET VALUE INFORMATION\*

AS AT THE LISTING DATE	SAR 664,423,860
AS AT 30 JUNE 2019	SAR 617,914,190
AS AT 31 DECEMBER 2019	SAR 724,222,007
AS AT 30 JUNE 2020	SAR 545,491,989
AS AT 31 DECEMBER 2020	SAR 966,897,812
AS AT 31 MARCH 2021	SAR 961,749,261

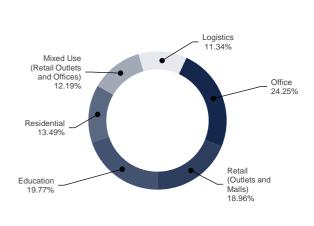
## FUND PORTFOLIO PROPERTY NAMES AND PERCENTAGES



## DISTRIBUTION OF INVESTMENTS BY GEOGRAPHY



## DISTRIBUTION OF INVESTMENTS BY REAL ESTATE SEGMENT



<sup>\*\*</sup> Unaudited

ALKHABEER REIT

Investor Report, Q4 2021

AS AT 30 JUNE 2021	SAR 1,000,878,246
AS AT 30 SEPTEMBER 2021	SAR 996,759,406
AS AT 31 DECEMBER 2021	SAR 1,222,546,712

Based on the Unit Price.

### **FUND UNITS INFORMATION**

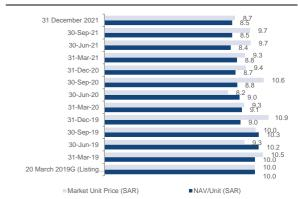
UNIT PRICE AS AT THE END OF Q4 (31 DECEMBER 2021)	SAR 8.67
NET ASSET VALUE PER UNIT AS AT THE END OF Q4 (31 DECEMBER 2021)	SAR 8.5
UNIT PRICE PERFORMANCE SINCE THE PREVIOUS PERIOD (FROM END Q3 2021G TO END Q4 2021)	-10.43%
UNIT PRICE PERFORMANCE SINCE THE LISTING DATE (FROM THE LISTING DATE TO END Q4 2021)	-13.30%
52-WEEK HIGH	SAR 10.02
52-WEEK LOW	SAR 8.52
NUMBER OF OUTSTANDING UNITS	141,008,848 Units

## DIVIDEND DISTRIBUTION FOR THE QUARTER

DIVIDEND DISTRIBUTION POLICY	Annual dividend distributions of not less than 90% of the Fund's annual net profits
GROSS RENTAL INCOME FOR THE PERIOD (1 OCTOBER 2021 - 31 DECEMBER 2021)	SAR 32,796,799
RENTAL INCOME FOR THE PERIOD ON UNIT PRICE	2.68%
TOTAL DIVIDENDS DISTRIBUTED IN THE REPORTING QUARTER*	SAR 17,626,106 for the period running
(ANY DIVIDEND PAID SUBSEQUENT TO THE LATEST DISCLOSED REPORT)	from 01 July 2021 to 30 September 2021
DIVIDENDS DISTRIBUTED PER UNIT*	SAR 0.125 per Unit
DIVIDENDS DISTRIBUTED ON UNIT PRICE*	1.44%
ELIGIBILITY TO CASH DIVIDENDS DISTRIBUTED DURING THE REPORTING QUARTER*	As per Unitholders' Record at close of business on 16 November 2021 (close of trading on 14 November 2021)
NUMBER OF OUTSTANDING UNITS FOR WHICH DIVIDENDS WERE DISTRIBUTED DURING THE REPORTING QUARTER	141,008,848 Units
RATION OF DISTRIBUTION TO FUND'S NET ASSET VALUE	1.47%
* The second distribution and the form the second of any investigation	

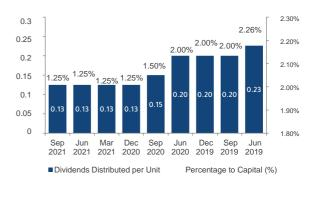
<sup>\*</sup> There are no distributions resulting from the proceeds of previous sales up to the same quarter of the previous year.

# NET ASSET VALUE AND UNIT PRICE PERFORMANCE\*



\* NAV as at 31 December 2021 (Unaudited).

# DIVIDEND DISTRIBUTIONS TO UNITHOLDERS



Investor Report, Q4 2021

### TOTAL RETURN\*

TOTAL RETURN SINCE THE PREVIOUS PERIOD (FROM END Q3 2021 TO END Q4 2021)	-9.18%
TOTAL RETURN SINCE THE LISTING DATE (FROM THE LISTING DATE TO END Q4 2021)	1.46%

<sup>\*</sup> Total Return = Unit Price Performance + Total Dividend Distributions.

### TOTAL EXPENSES AND FEES\*

ITEM	AMOUNT	PERCENTAGE TO TOTAL ASSETS
MANAGEMENT FEES (NOT TO EXCEED 75% OF THE FUND'S NAV BASED ON THE FUND'S LATEST VALUATION)	2,558,517	0.13%
ADMINISTRATOR FEES	152,029	0.01%
CUSTODIAN FEES	242,736	0.01%
FINANCING COSTS	6,557,860	0.33%
SHARI'A BOARD FEES	7,479	0.00%
AUDITOR'S FEES	37,397	0.00%
DEPRECIATION OF REAL ESTATE INVESTMENTS AND RIGHT OF USE OF ASSET	21,615,062	1.08%
OTHER	4,500,692	0.22%

OCCUPANCY RATE OF EACH PROPERTY AS AT THE END OF THE REPORTING QUARTER

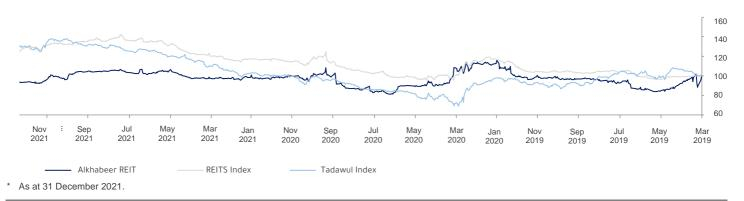
	E REPORTING QUARTER
49%	Gallery Mall
73%	Palazzo Plaza
92%	Almalga Residential Compound
100%	B&Q (Formerly HomeWorks)
100%	Ahlan Court
100%	BIN II Plaza
100%	Elite Commercial Center
100%	Elegance Tower
100%	Al-Farabi Colleges
100%	Al-Farabi Colleges Training Building
100%	Vision Colleges for Education - Jeddah
100%	Akun Warehouses

# FUND HIGHLIGHTS AND ANY FUNDAMENTAL, MATERIAL OR SIGNIFICANT CHANGES AFFECTING THE PERFORMANCE OF THE FUND

#### ON REPORTING AND DIVIDEND DISTRIBUTION:

- On 01 October 2021, the Fund Manager announced the distribution of cash dividends to Fund Unitholders at a rate of 1.25% of the Initial Unit Price (SAR 0.125 per Unit) for the period (from 1 July 2021 to 30 September 2021).
- On 22 October 2021, the Fund Manager announced the availability of the Fund's Quarterly Report for the Period Ended 30 September 2021.

### PRICE PERFORMANCE COMPARISON



<sup>\*</sup> Unaudited.

Investor Report, Q4 2021

#### FOR FURTHER INFORMATION

Alkhabeer Capital PO Box 128289, Jeddah 21362 Kingdom of Saudi Arabia Tel: +966 12 658 8888 Fax: +966 12 658 6663 CR No: 4030177445 CMA License No: 07074-37 alkhabeer.com

#### **DISCLAIMER**

This document does not constitute an offer to buy, subscribe or participate in any way in Alkhabeer REIT, nor shall it (or any part of it) form the basis of, or be relied on, in connection with, or act as inducement to enter into any contract whatsoever. Prospective investors should read carefully Alkhabeer REIT's Terms and Conditions and their contents related to investment risks, as well as other Alkhabeer REIT documents prior to making any investment decision. Alkhabeer REIT documents are available on Alkhabeer Capital's website <a href="https://www.alkhabeer.com">www.alkhabeer.com</a>. This investment is not a cash deposit with a local bank. The value of the amount invested and any other income which may arise therefrom may increase or decrease. All prospective investors are required to make their own determination with their own financial and legal advisors and to evaluate all risks involved. No assurance can be given that the targeted and projected results will be achieved. Moreover, past performance of Alkhabeer REIT is not a guarantee of the Fund's future results. By investing in the Fund, the investor acknowledges having read and accepted Alkhabeer REIT's Terms and Conditions.