

## **FUND OVERVIEW**

Alkhabeer REIT is a closed-ended public Shari'a-compliant real estate investment traded fund established under the applicable laws and regulations of the Kingdom of Saudi Arabia and is subject to the Regulations and Instructions issued by the Capital Market Authority (CMA). The Fund's main investment objective is to generate sustainable rental income yield and periodic cash distributions of not less than 90% of the Fund's annual net profits, by investing not less than 75% of the Fund's total asset value, according to its latest audited financial statements, in incomegenerating real estate assets in the Kingdom of Saudi Arabia (excluding Makkah and Medina).

SECOND TRANCHE: 7 September 2025

## **KEY FUND FACTS**

TADAWUL SYMBOL	4348
BLOOMBERG SYMBOL	ALKHABEE:AB
LISTING DATE	20 March 2019
FUND TERM	99 years, starting as from the Listing Date, renewable
FUND ASSETS SIZE*	SAR 2,011,718,372
FUND'S TOTAL CAPITAL	SAR 1,410,088,480
FINANCING AMOUNT*	SAR 737,500,000
RATIO OF LOANS TO FUND'S TO	DTAL ASSET VALUE* 36.66%
FINANCING AMOUNT AND EXPOSURE PERIOD	FIRST TRANCHE: SAR 340 million (1.85 years) SECOND TRANCHE: SAR 397.5 million (3.44 years)
MATURITY DATE	FIRST TRANCHE: 6 February 2024

<sup>\*</sup> As at 31 March 2022 (Unaudited).

## FINANCIAL INDICATORS\*

VALUATION FREQUENCY	Semi-annually
FUND'S TOTAL ASSET VALUE**	SAR 2,011,718,372
FUND UNITS' NET ASSET VALUE**	SAR 1,175,818,248
RATIO OF TOTAL EXPENSES AND FEES TO FUND'S TOTAL ASSET VALUE**	0.59%
RATIO OF FUND'S COSTS TO FUND'S TOTAL ASSET VALUE**	0.59%
RATIO OF FUND'S COSTS TO FUND'S AVERAGE NET ASSET VALUE**	1.01%

<sup>\*</sup> As at 31 March 2022.

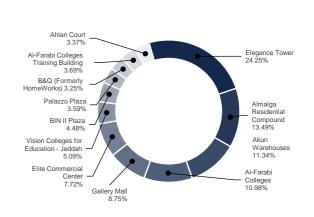
## **FUND ASSETS INFORMATION**

NUMBER OF PROPERTIES	12 Properties
LAND TOTAL AREA	158,129 m <sup>2</sup>
TOTAL BUILD-UP AREA	177,837 m <sup>2</sup>

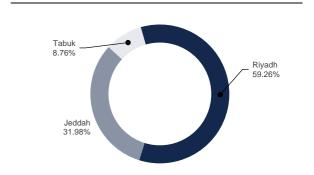
## FUND MARKET VALUE INFORMATION\*

AS AT THE LISTING DATE	SAR 664,423,860
AS AT 30 JUNE 2019	SAR 617,914,190
AS AT 31 DECEMBER 2019	SAR 724,222,007
AS AT 30 JUNE 2020	SAR 545,491,989
AS AT 31 DECEMBER 2020	SAR 966,897,812
AS AT 31 MARCH 2021	SAR 961,749,261

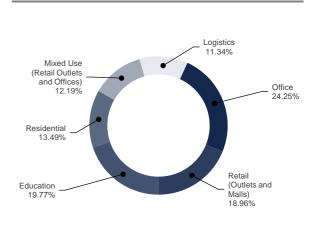
# FUND PORTFOLIO PROPERTY NAMES AND PERCENTAGES



# DISTRIBUTION OF INVESTMENTS BY GEOGRAPHY



# DISTRIBUTION OF INVESTMENTS BY REAL ESTATE SEGMENT



<sup>\*\*</sup> Unaudited

Investor Report, Q1 2022

AS AT 30 JUNE 2021	SAR 1,000,878,246
AS AT 30 SEPTEMBER 2021	SAR 996,759,406
AS AT 31 DECEMBER 2021	SAR 1,222,546,712
AS AT 31 MARCH 2022	SAR 1,252,158,570

Based on the Unit Price.

**NET ASSET VALUE** 

## **FUND UNITS INFORMATION**

UNIT PRICE AS AT THE END OF Q1 (31 MARCH 2022)	SAR 8.88
NET ASSET VALUE PER UNIT AS AT THE END OF Q1 (31 MARCH 2022)	SAR 8.34
UNIT PRICE PERFORMANCE SINCE THE PREVIOUS PERIOD (FROM END Q4 2021G TO END Q1 2022)	2.42%
UNIT PRICE PERFORMANCE SINCE THE LISTING DATE (FROM THE LISTING DATE TO END Q1 2022)	-11.20%
52-WEEK HIGH	SAR 10.02
52-WEEK LOW	SAR 8.52
NUMBER OF OUTSTANDING UNITS	141,008,848 Units

# NET ASSET VALUE AND UNIT PRICE PERFORMANCE\*



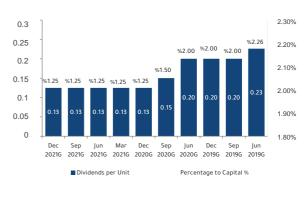
NAV as at 31 March 2022 (Unaudited).

# DIVIDEND DISTRIBUTION FOR THE QUARTER

DIVIDEND DISTRIBUTION POLICY	Annual dividend distributions of not less than 90% of the Fund's annual net profits
GROSS RENTAL INCOME FOR THE PERIOR (1 JANUARY 2022 - 31 MARCH 2022)	D SAR 28,166,734
RENTAL INCOME FOR THE PERIOD ON U	NIT PRICE 2.25%
TOTAL DIVIDENDS DISTRIBUTED IN THE REPORTING QUARTER* (ANY DIVIDEND PAID SUBSEQUENT TO THE LATEST DISCLOSED REPORT)	SAR 17,626,106 for the period running from 1 October 2021 to 31 December 2021
DIVIDENDS DISTRIBUTED PER UNIT*	SAR 0.125 per Unit
DIVIDENDS DISTRIBUTED ON UNIT PRICE	1.41%
ELIGIBILITY TO CASH DIVIDENDS DISTRIBUTED DURING THE REPORTING QUARTER*	As per Unitholders' Record at close of business on 16 February 2022 (close of trading on 14 February 2022)
NUMBER OF OUTSTANDING UNITS FOR WHICH DIVIDENDS WERE DISTRIBUTED DURING THE REPORTING QUARTER	141,008,848 Units
RATION OF DISTRIBUTION TO FUND'S	1.50%

<sup>\*</sup> There are no distributions resulting from the proceeds of previous sales up to the same quarter of the previous year.

# DIVIDEND DISTRIBUTIONS TO UNITHOLDERS



## TOTAL RETURN\*

TOTAL RETURN SINCE THE PREVIOUS PERIOD (FROM END Q4 2021 TO END Q1 2022)	3.67%
TOTAL RETURN SINCE THE LISTING DATE (FROM THE LISTING DATE TO END Q1 2022)	4.81%

<sup>\*</sup> Total Return = Unit Price Performance + Total Dividend Distributions.

## TOTAL EXPENSES AND FEES\*

ITEM	AMOUNT	PERCENTAGE TO TOTAL ASSETS
MANAGEMENT FEES (NOT TO EXCEED 75% OF THE FUND'S NAV BASED ON THE FUND'S LATEST VALUATION)	1,824,554	0.09%
ADMINISTRATOR FEES	72,606	0.00%
CUSTODIAN FEES	118,730	0.01%
FINANCING COSTS	8,413,413	0.42%
SHARI'A BOARD FEES	3,699	0.00%
AUDITOR'S FEES	18,493	0.00%
OTHER	1,466,920	0.07%

<sup>\*</sup> Unaudited.

# OCCUPANCY RATE OF EACH PROPERTY AS AT THE END OF THE REPORTING QUARTER

3

PERCENTAGE OCCUPANCY OF EACH PROPERTY AS AT THE END OF THE REPORTING QUARTER	
49%	Gallery Mall
67%	Palazzo Plaza
94%	Almalga Residential Compound
100%	B&Q (Formerly HomeWorks)
100%	Ahlan Court
100%	BIN II Plaza
100%	Elite Commercial Center
100%	Elegance Tower
100%	Al-Farabi Colleges
100%	Al-Farabi Colleges Training Building
100%	Vision Colleges for Education - Jeddah
100%	Akun Warehouses

# FUND HIGHLIGHTS AND ANY FUNDAMENTAL, MATERIAL OR SIGNIFICANT CHANGES AFFECTING THE PERFORMANCE OF THE FUND

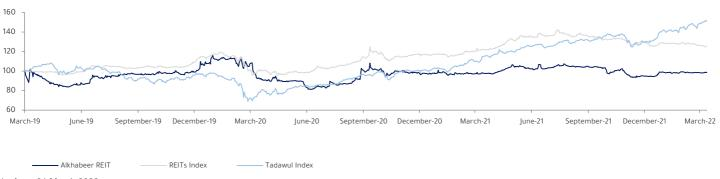
#### ON REPORTING AND DIVIDEND DISTRIBUTION:

- On 6 January 2022, the Fund Manager announced the availability of the semi-annual valuation reports of Alkhabeer REIT Fund Assets for the Period Ended 31 December 2021.
- On 11 January 2022, the Fund Manager announced the availability of the Fund's Quarterly Report for the Period Ended 31 December 2021.
- On 31 January 2022, the Fund Manager announced the distribution of cash dividends to Fund Unitholders at a rate of 1.25% of the Initial Unit Price (SAR 0.125 per Unit) for the period (from 1 October 2021 to 31 December 2021).
- On 3 March 2022, the Fund Manager announced that the Fund Board has approved the Fund Manager's recommendation not to proceed with the acquisition of the commercial center in Riyadh and the commercial center in Jeddah.
- On 20 March 2022, the Fund Manager announced the update of the Fund's Terms and Conditions effective as of 17 Shaaban 1443H, corresponding to 20 March 2022G.
- On 31 March 2022, the Fund Manager announced the availability of the Fund's Annual Report, including the Audited Annual Financial Statements for the Year Ended 31 December 2021.

ALKHABEER REIT 4

Investor Report, Q1 2022

## PRICE PERFORMANCE COMPARISON



As at 31 March 2022.

#### FOR FURTHER INFORMATION

Alkhabeer Capital PO Box 128289, Jeddah 21362 Kingdom of Saudi Arabia Tel: +966 12 658 8888 Fax: +966 12 658 6663 CR No: 4030177445 CMA License No: 07074-37 alkhabeer.com

#### DISCLAIMER

This document does not constitute an offer to buy, subscribe or participate in any way in Alkhabeer REIT, nor shall it (or any part of it) form the basis of, or be relied on, in connection with, or act as inducement to enter into any contract whatsoever. Prospective investors should read carefully Alkhabeer REIT's Terms and Conditions and their contents related to investment risks, as well as other Alkhabeer REIT documents prior to making any investment decision. Alkhabeer REIT documents are available on Alkhabeer Capital's website <a href="https://www.alkhabeer.com">www.alkhabeer.com</a>. This investment is not a cash deposit with a local bank. The value of the amount invested and any other income which may arise therefrom may increase or decrease. All prospective investors are required to make their own determination with their own financial and legal advisors and to evaluate all risks involved. No assurance can be given that the targeted and projected results will be achieved. Moreover, past performance of Alkhabeer REIT is not a guarantee of the Fund's future results. By investing in the Fund, the investor acknowledges having read and accepted Alkhabeer REIT's Terms and Conditions.