



### MEFIC Quarterly Report | Q1 2021

MEFIC REIT: is a Shariah-compliant Real Estate Investment Trust (REIT) that has the primary investment objective of providing its investors with periodic income by investing in incomegenerating assets in Saudi Arabia and GCC

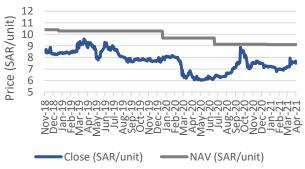
#### Statistics of properties portfolio

No. of properties	7
No. of tenants	242
Total BUA	137,273
Total land area	148,586
Weighted Average Lease Expiry (WALE)	2.40
Occupancy rate	62%

#### **REIT information**

No. of units	73,276,800
Fund Manager	MEFIC Capital
Dividend distribution policy	Semi - annual
REIT code	4346
Bloomberg code	meficabequity

# MEFIC REIT Unit performance (SAR/Unit)



# Statistics of REIT as of 31 March 2021 (Unaudited)

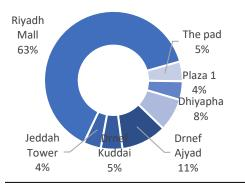
Market Cap (SAR)	558,369,216			
Market price 31/3/2021 (SAR/Unit)	7.62			
NAV (SAR)	667,227,300			
NAV per unit (SAR/ Unit)	9.1056			
Properties Value (book value) (SAR)	1,042,287,158			
Properties Value (Avg fair value) (SAR)	1,066,110,245			

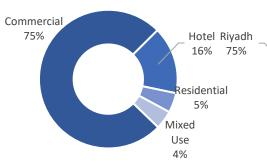
#### Property portfolio breakdown

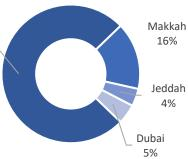
#### Property breakdown

#### Sector breakdown

## Geographic location breakdown











## **MEFIC Quarterly Report | Q1 2021**

REIT KPIs during Q1 2021 (Unaudited)	
Net Income (loss) (SAR)*	(2,462,570) loss
EPS (SAR/unit)	-0.03 loss
DPS (SAR/unit)****	0.15
Rental income to market cap (annulaized)	9%
Dividend yield (annualized) %	1.50%
Expenses/cost to rental income **	29.06%
Expenses/cost to total assets **	0.3%
Debt to Asset ***	30%

<sup>\*</sup> From Jan to March 2021

#### **MEFIC REIT Update**

☐ On 31 March 2021, MEFIC REIT announced its 2020 annual financial resul	t posting loss of SAR 66.9 mn.
--	--------------------------------

l On 31 March 2021,	, MEFIC REIT	announced the	e distribution (	of cash	dividends	(SAR 0.1	L5/unit)	to Fu	nd unit
holders for the peri	od from 1 Jul	y 2020 to 31 D	ecember 2020						

<sup>\*\*</sup> Properties OPEX and REIT Expenses

<sup>\*\*\*</sup>Interest bearing debt

<sup>\*\*\*\*</sup> for H2 2020